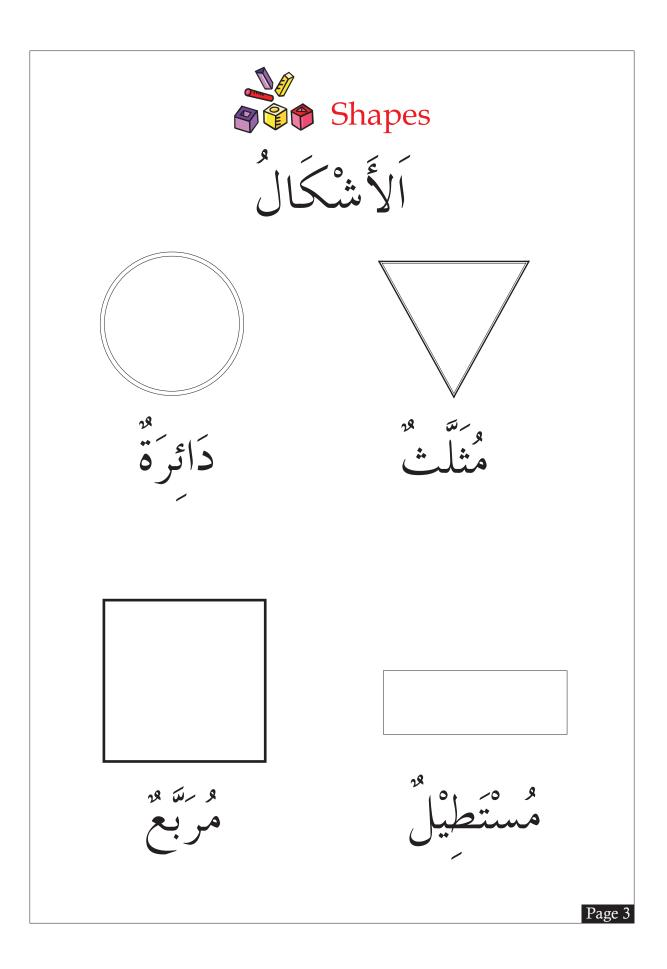


ACTIVITY 1

1. The children should colour in the different shapes.

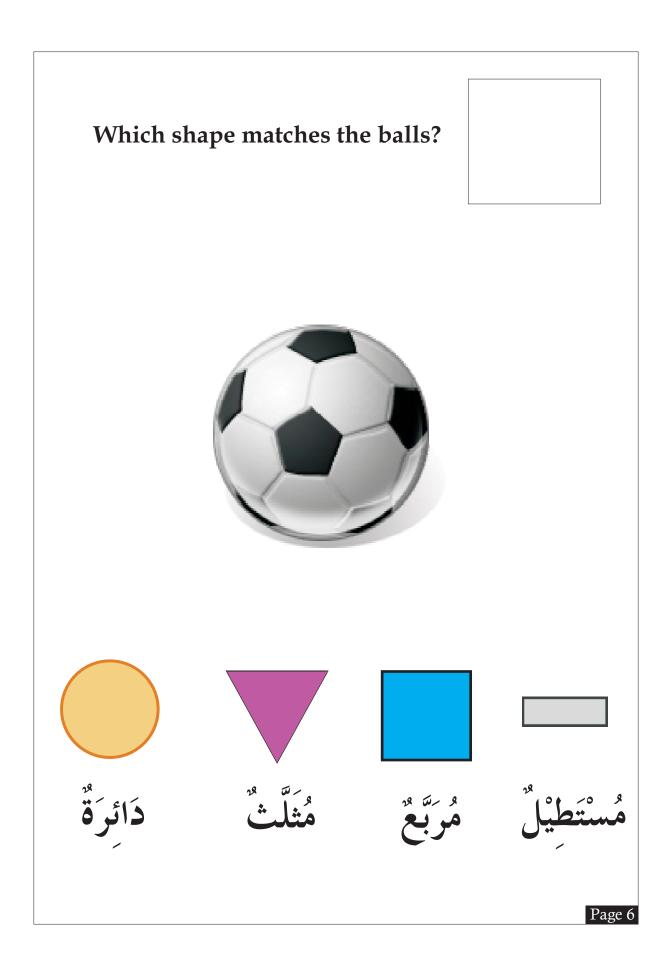


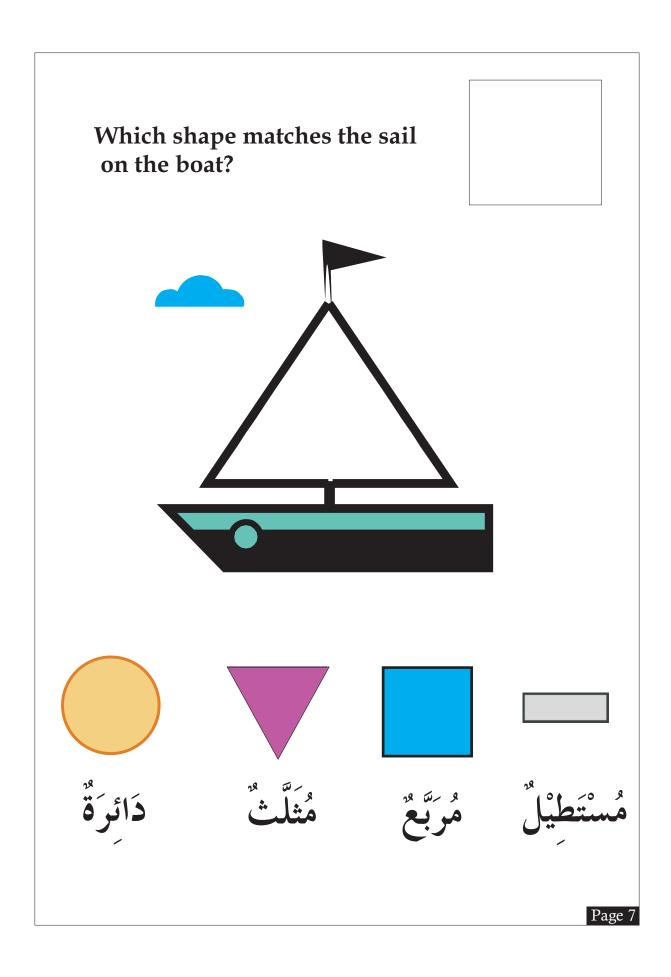
ACTIVITY 2

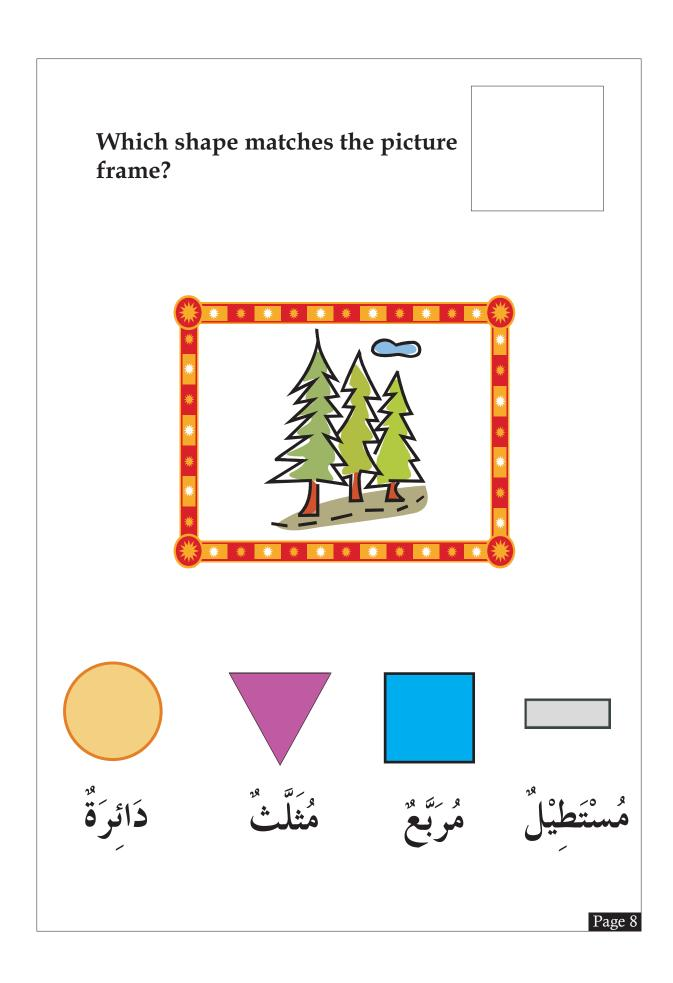
2. Cut out the shapes and turn them over, so the name is facing down. The teacher should point to a shape, and the children should shout out the name of that shape. The shape is then turned over to see if the children were correct.

ACTIVITY 3

2. Cut out the shapes and turn them over, so the name is facing down. The teacher should point to a shape, and the children should shout out the name of that shape. The shape is then turned over to see if the children were correct.











Resource for Arabic Curriculum Year 2 Term 1

We want you and your children to enjoy learning with us. If you have any comments, please contact us. Your views mean a lot to us.

Email address: haroon@arabicfirst.co.uk

ISLAMIC WEBSITES:

KNOWLEDGE BASE

salafipublications.com troid.org bakkah.net fatwaislam.com masjiduthaymeen.org al-athariyyah.com sunnahpublishing.net therighteouspath.com

DISCUSSION

salafitalk.net

SCHOLARS

albani.co.uk binbaz.co.uk binuthaymin.co.uk fawzan.co.uk rabee.co.uk muqbil.co.uk ubayd.co.uk

REFERENCE

thenoblequran.com sahihalbukhari.com sahihmuslim.com

ARABIC

binbaz.org.sa binothaimeen.com rabee.net sahab.net

AUDIO

salafiaudio.com salaficast.net troid audio

KIDS

arabicfirst.co.uk islam4kids.com

ONLINE STORES

salafibookstore.com troid.org

